





Disclaimer



These materials have been prepared by PT Adaro Energy Tbk (the "Company") and have not been independently verified. No representation or warranty, expressed or implied, is made and no reliance should be placed on the accuracy, fairness or completeness of the information presented or contained in these materials. The Company or any of its affiliates, advisers or representatives accepts no liability whatsoever for any loss howsoever arising from any information presented or contained in these materials. The information presented or contained in these materials is subject to change without notice and its accuracy is not guaranteed.

These materials contain statements that constitute forward-looking statements. These statements include descriptions regarding the intent, belief or current expectations of the Company or its officers with respect to the consolidated results of operations and financial condition of the Company. These statements can be recognized by the use of words such as "expects," "plan," "will," "estimates," "projects," "intends," or words of similar meaning. Such forward-looking statements are not guarantees of future performance and involve risks and uncertainties, and actual results may differ from those in the forward-looking statements as a result of various factors and assumptions. The Company has no obligation and does not undertake to revise forward-looking statements to reflect future events or circumstances.

These materials are for information purposes only and do not constitute or form part of an offer, solicitation or invitation of any offer to buy or subscribe for any securities of the Company, in any jurisdiction, nor should it or any part of it form the basis of, or be relied upon in any connection with, any contract, commitment or investment decision whatsoever. Any decision to purchase or subscribe for any securities of the Company should be made after seeking appropriate professional advice.

Frequently Asked Questions

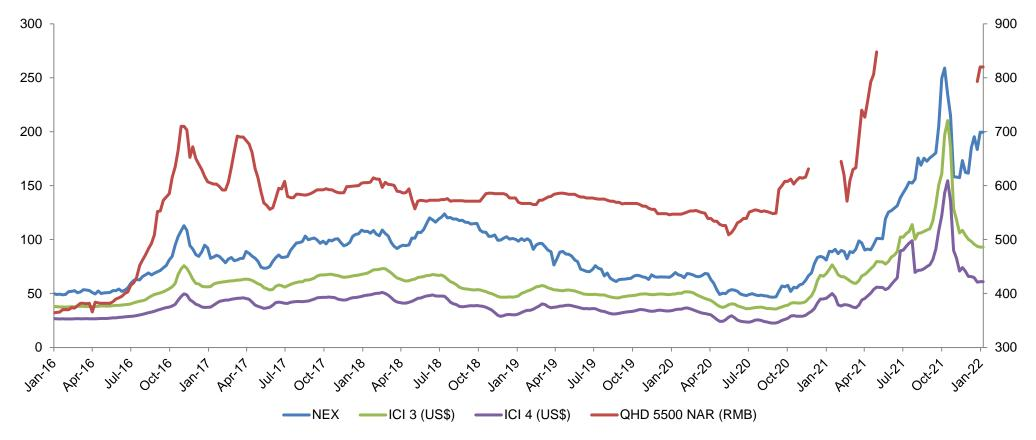


- > Recent trends in coal market and coal price
- > Industry and price outlook
- Progress of Adaro's projects
- > Adaro's strategy and approach on ESG issues



Strong Price Maintained due to Tight Market



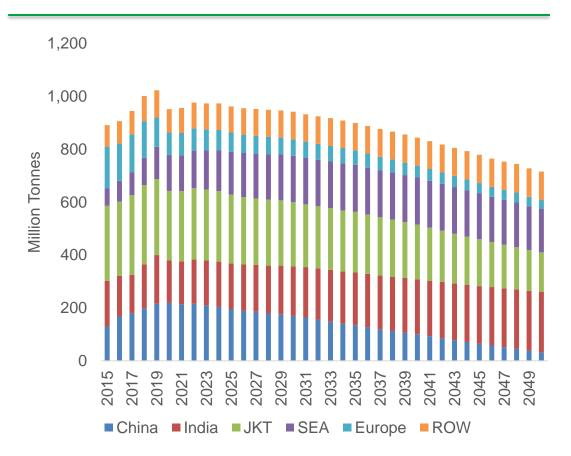


- ☐ Tight domestic supply in China and the seaborne market has supported coal prices amid increasing demand on the back of economic recovery and restocking activities.
- Prices for benchmark Australian coal and Harga Batu Bara Acuan (HBA) have reached historical highs.

Thermal Coal Demand Remains Significant in the Long Run



Global thermal coal imports demand (Mt)

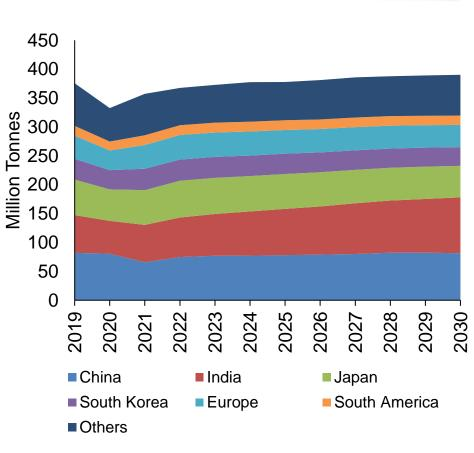


Source: IHS Markit

- Coal remains as significant part of energy mix in emerging economies in Asia
- Despite push towards renewable energy, emerging economies in Asia still rely on coal for electricity generation due to its availability and affordability.
- As the world aims to reduce carbon emission, demand for coal will be affected.

Robust Demand Outlook for Metallurgical Coal

Global metallurgical coal imports demand (Mt)



Source: IHS Markit

- The long-term demand fundamentals for metallurgical coal remain intact, underpinned by infrastructure growth. Steel production and consumption is forecasted to grow. Met coal demand is expected to reach nearly 400 Mt in 2030.
- India is expected to be the growth driver and China's demand is forecasted to remain stable in the next decade.



Southeast Asia is One of the Key Markets for Thermal and Met Coal

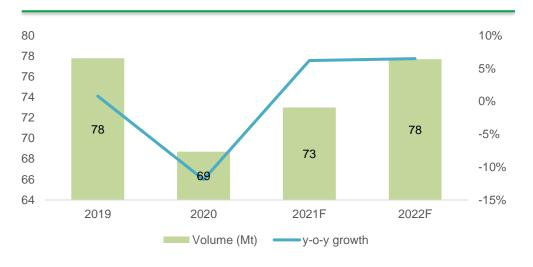


SEA electricity demand more than double to 2040

2 000 1 600 1 200 800 400 2010 2018 2020 2025 2030 2035 2040

Source: Southeast Asia Energy Outlook 2019, International Energy Agency 2019

ASEAN (5) steel demand grows moderately in the short-term



ASEAN (5): Indonesia, Malaysia, Philippines, Thailand, Vietnam Source: Worldsteel Association Short Range Outlook, April 2021

Overview of Southeast Asia

- ☐ The region is home to around 655 million people and 45 million people is still without access to electricity.
- ☐ Its growth in electricity demand, at 6% CAGR, has been among the fastest in the world as the region aims for universal access to electricity by 2030.
- ☐ Coal has been the fastest growing fuel in SEA's energy mix, nearly 20 GW of coal-fired power plant is under construction (IEA).
- Coal with low pollutant content will be more favoured in the market as many countries try to control emission and new power plants utilize advanced boiler system.



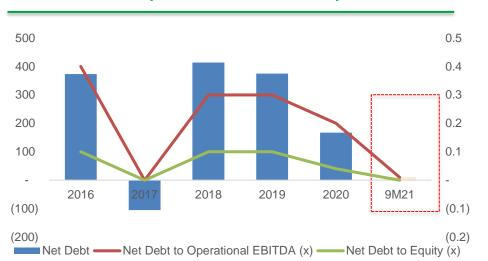


Performance of Adaro Energy

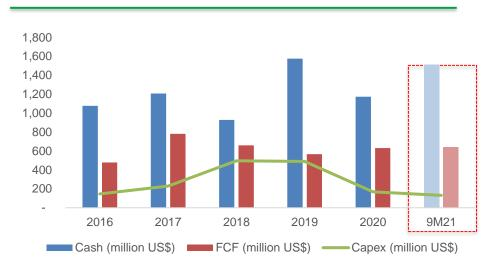
Solid Financials Backed by Strong Operations



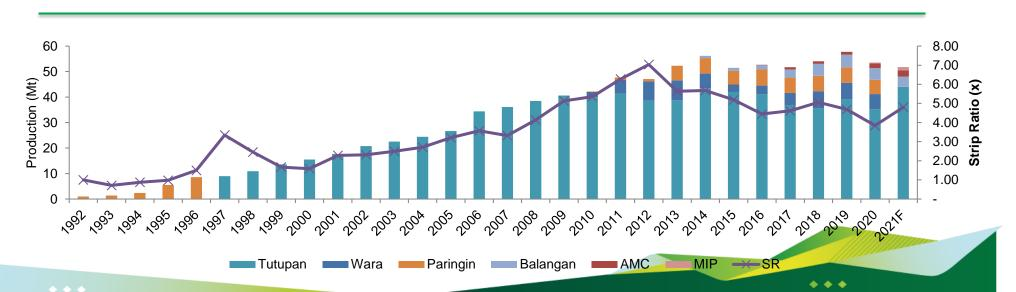
Financial position continues to improve



Strong cash balance and free cash flow generation



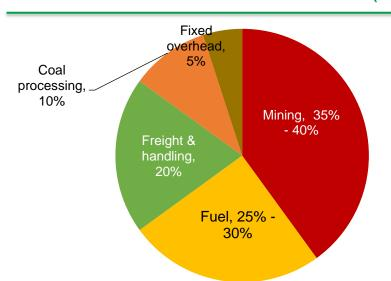
Almost three decades of production experience through various coal cycles




Cost Control – Key for Strong Performance



Adaro's estimated coal cash cost breakdown (9M21)



Electrification to reduce the usage of diesel gensets



Strong operational EBITDA generation and healthy operational EBITDA margin



- Consistently delivers on operational EBITDA target and performed in-line with guidance.
- Healthy operational EBITDA margin on the back of better cost control from integrated business model.

Operational Excellence and Efficiency



Continue to deliver solid results and operational excellence

OPERATIONAL	9M21	9M20	% Change
Production (Mt)	39.64	41.10	-4%
Sales (Mt)	38.86	40.76	-5%
OB removal (Mbcm)	173.03	160.41	8%
FINANCIAL (US\$ millions, unless indicated)	9M21	9M20	% Change
Net Revenue	2,569	1,955	31%
Core Earnings	644	326	98%
Operational EBITDA	1,149	676	70%
Cash	1,511	1,186	27%
Net Debt	10	264	-96%
Capex	131	133	-2%
Free Cash Flow	641	482	33%
Operational EBITDA Margin	44.7%	34.6%	10%
Net Debt to Equity (x)	0	0.07	0.07
Net Debt to Last 12 months Operational EBITDA (x)	0.01	0.27	0.28
Cash from Operations to Capex (x)	6.48	4.51	197%





Snapshot of Adaro Energy

Who We Are

adaro IDX-listed integrated mining and energy company with eight business pillars built to create value and achieve sustainable growth

Integrated pit-to-power business model with control over each part of the coal supply chain









Eight business pillars to support future growth



Our strategy to create maximum value

- Organic growth from current reserves base.
- Focus on improving efficiency of coal supply chain and cost control.
- Product diversification, increase reserves and diversify location.
- Continue to deepen integration and improve contribution from non-coal mining businesses.



Integrated Business Model

with control over each part of the supply chain

THERMAL COAL	
Adaro Indonesia (AI) Coal mining, S. Kalimantan	88.5%
Balangan Coal Coal Mining, S. Kalimantan	75%
Mustika Indah Permai (MIP) Coal Mining, S. Sumatra	75%
Bukit Enim Energi (BEE) Coal Mining, S. Sumatra	61%
Bhakti Energi Persada (BEP) Coal mining, E. Kalimantan	10.2%

METALLURGICAL COAL

83.8%

PT Adaro Minerals Indonesia Tbk (AMI)

Coal mining, C. Kalimantan, F. Kalimantan

Kestrel Coal Resources¹ 48% Queensland, Australia

1) Kestrel Coal Resources has 80% ownership on Kestrel Coal Mine



MINING SERVICES	
Saptaindra Sejati (SIS) Coal mining and hauling contractor	100%
Jasapower Indonesia (JPI) Operator of overburden crusher and conveyor	100%
Adaro Jasabara Indonesia (AJI) Mining services	100%
Adaro Mining Technologies (AMT) Coal research & development	100%

COAL TRADING

90%

Coaltrade Services International Pte. Ltd (CTI) Coal Trader



ADAROMINING ADAROSERVICES ADAROLOGISTICS ADAROPOWER

Maritim Barito Perkasa (MBP)	100%
Barging & Shipping	
Sarana Daya Mandiri (SDM) Dredging & maintenance in Barito River mouth	51.2%
Indonesia Multi Purpose Terminal (IMPT) Port management & terminal operator	100%
Indonesia Bulk Terminal (IBT) Coal terminal & fuel storage	100%
Puradika Bongkar Muat Makmur (PBMM) Cargo loading & unloading	100%
Harapan Bahtera Internusa (HBI) Shipping administration	100%
Barito Galangan Nusantara (BGN)	100%



100%

65%

34%

Makmur Sejahtera Wisesa (MSW)

Operator of 2x30MW minemouth power plant in S. Kalimantan

Operator of Solar PV at Al's mine site in S. Kalimantan

Tanjung Power Indonesia (TPI)

Partner in 2x100MW power plant project in S. Kalimantan

Bhimasena Power Indonesia (BPI)

Partner in 2x1000MW power generation project in Central Java

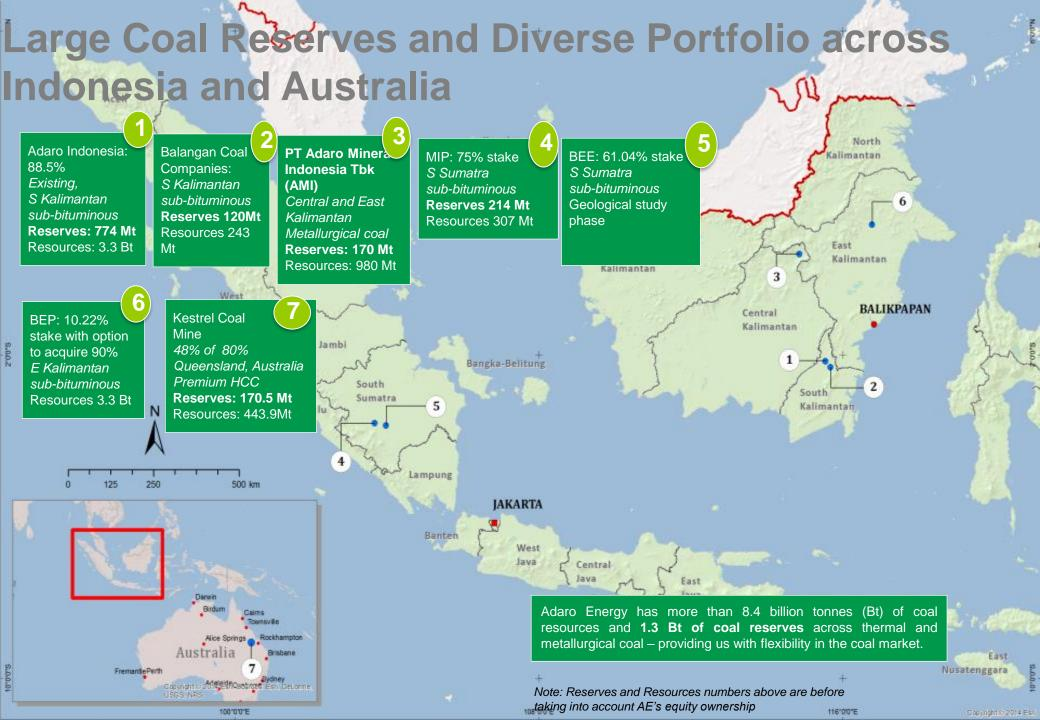
Note: Simplified Corporate Structure







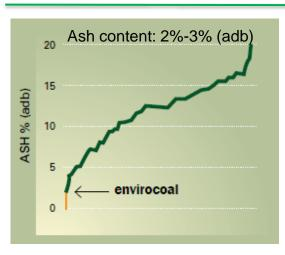
Adaro Mining

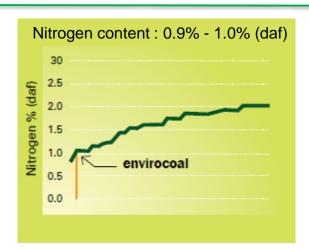


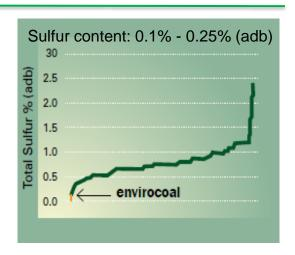
Unique Coal Product and Strong Customer Base Focused on Asia



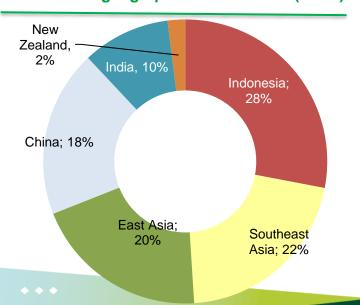
Envirocoal is among the lowest pollutant content coal in the seaborne market








Customer geographical breakdown (9M21)



Customer type by volume (9M21)







Adaro Services and Adaro Logistics

Ensuring Operational Excellence



- Key part of our vertical integration.
- Ensures operational excellence, productivity improvement and timely reliable delivery to customers.
- Stable earnings profile buffers against the volatility in coal price.
- Focus on providing services for companies in the Adaro Group.



		Units	9M21	9M20	9M21 vs 9M20
cic	Overburden Removal	Mbcm	122.59	123.66	-1%
SIS	Coal Production	Mt	30.78	31.67	-3%
MBP	Coal barging	Mt	36.93	34.58	7%





Adaro Power & Adaro Water

Adaro Power is One of Indonesia's Largest IPPs



Gross Power Generation Capacity stands at 2,260 MW



Makmur Se	jahtera Wisesa – CFPP
Size / Tech.	2 x 30 MW CFB technology
Shareholders	100% Adaro Power
COD	#1 Jun 2013, #2 Feb 2014
Availability Factor	84.4% (Avg. as of end of 3Q21)
Adaro Mining Electrification	Current: 11.7 MW Plan: additional 17.9 MW



	Tanjung Power Indonesia – CFPP			
	Size / Tech.	2 x 100 MW CFB technology		
-	Shareholders	65% AP, 35% Korea EWP		
	Project cost	USD 545 million		
	COD	2019		
	Availability Factor	90.6% (Avg. as of end of 3Q21)		



Size / Tech. 2 x 1,000 MW Ultra Super Critical Shareholders 34% AP, 34% JPower, 32% Itochu Project cost USD 4.2 billion Progress 97.3% as of end of 3Q21



Makmur	Sejahtera Wisesa – Solar PV
Size	130 kWp + 467 kWp
Shareholder	100% Adaro Power
COD	Q3 2018 (for 130 kWp) & 467 kWp to complete end of 2021
Project cost	USD 800,000 (approx.)

Apart from improving the performance of its already-operated power plants and completing the construction, Adaro Power continues to study renewable power projects such as biomass, wind power, and solar PV to support PLN through unsolicited proposal and tenders. Adaro Power is also in the process of developing captive use power generation projects for the Group's other business units such as IBT (Genset & Solar PV) and AMC (Mini-hydro)

Adaro Water Currently Owns & Operates 1,670 lps of Water Treatment Plants



Also Supports Mining Operations through Slurry Management Business Unit



[Dumai Tirta Persada
Location	Dumai, Riau
Size	450 lps
Adaro shares	49%
Status	First phase (50 lps) completed an d



No.	A	daro Wamco Prima
ng	Location	Tanjung, South Kalimantan
	Business	Mining pumps services
	Adaro shares	60%
	Status	Operation



Dru	oadi Tirta Intan
Location	Banjar, South Kalimantan
Size	500 lps
Adaro shares	100%
Status	In operation since 2012



Drupadi Tirta Gresik

Location Gresik, East Java
Size 400 lps
Adaro shares 100%
Status In operation since

In operation since 2012



Adaro Tirta Mentaya

Location Sampit, Central Kalimantan
Size 320 lps (contract) 400 lps

(capacity)

Adaro shares 90%

Status In operation up to 250lps

Adaro Water is currently in the process to achieve operational excellence through continuous improvement in its operating subsidiaries, including WTPs operations and slurry pumps operations. Meanwhile, on the construction side, Adaro Water continues to ensure that the project can achieve its goals in terms of schedule, budget & quality. From business development perspective, Adaro Water continues to actively seeking for new projects through PPP, non PPP and acquisition.





Sustainability and Green Initiatives

Balance of People, Planet and Profit







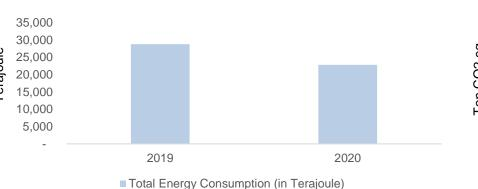
- We strive to balance our responsibilities among the generation of profit, the utilization of planet and employment of people.
- Our corporate social responsibility programs focus on five main areas: education, economic development, health, environmental enhancement, and socio-cultural enrichment.
- Our environmental programs cover four main areas:
 land, air, water, and biodiversity.
- Adaro Energy is rated BB on MSCI ESG ratings.

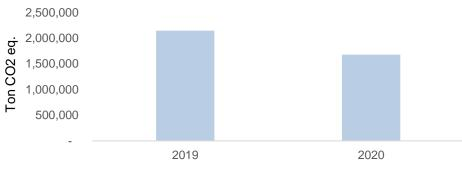
Improving Environmental Performance



Reduced total energy consumption by 21% y-o-y

...and reduced GHG emission (scope 1) by 22% y-o-y





■ GHG Emission Scope 1 (in Ton CO2 eq)

Innovative projects to improve efficiency and environmental performance



Fleet Management System reduces queueing time and energy used



Kelanis Smart Inverter Solar Cell reduces diesel usage and CO2 emission

Ecosystem Restoration and Carbon Capture







- Through Adaro Land Pillar, we have subsidiaries which own forest management permits for ecosystem restoration and forest management permits for carbon absorption.
- PT Alam Sukses Lestari holds license to use timber product ecosystem restoration in natural forest which allows restoration of forest ecosystem to achieve balanced biodiversity.
- PT Hutan Amanah Lestari holds license for utilization of carbon absorption and is one of the largest holders of such license in Indonesia. We expect that once operational, carbon trading will be the main business of this company.

Awards and Recognitions

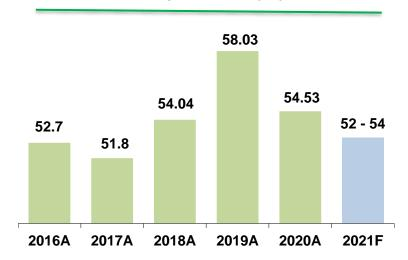


2011	2012	2013	2014	2015
PROPER green award Ministry of Environment & Forestry	PROPER gold award Ministry of Environment & Forestry	PROPER green award Ministry of Environment & Forestry	PROPER green award Ministry of Environment & Forestry	PROPER green award Ministry of Environment & Forestry
Indonesia CSR award, two platinum For free cataract eradication & clean water programs Ministry of Social Affairs Aditama gold award For environment excellence in the coal sector Ministry of Energy & mineral resources	Aditama gold award For environment excellence in the coal sector Ministry of Energy & mineral resources Social empowerment award Won nine awards honoring companies that run CSR programs Ministry of Human Dev	Aditama gold award For environmental excellence in the coal sector Ministry of Energy & mineral resources Global CSR bronze award For sustainable clean water program Pinnacle Group Global CSR	Aditama gold award For environmental excellence in the coal sector Ministry of Energy & mineral resources Bronze sustainability award For sustainable investment RobecoSAM	Cultural based community empowerment award Awards in several categories Corporate Forum for Community Development & Ministry of Human Dev Bakti Husada award For community health development Ministry of Health
2016				
2010	2017	2018	2019	2020
PROPER green award Ministry of Environment & Forestry	PROPER green award Ministry of Environment & Forestry	PROPER green award Ministry of Environment & Forestry	PROPER gold award Ministry of Environment & Forestry	PROPER gold award Ministry of Environment & Forestry
PROPER green award Ministry of Environment &	PROPER green award Ministry of Environment &	PROPER green award Ministry of Environment &	PROPER gold award Ministry of Environment &	PROPER gold award Ministry of Environment &





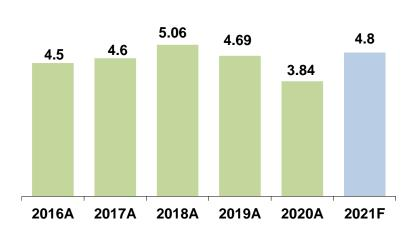
Coal production (Mt)



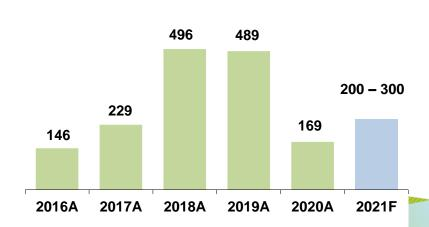
Operational EBITDA (US\$ billions)



Consolidated planned strip ratio (bcm/t)



Capital expenditure (US\$ millions)



Conclusions and takeaways



- Despite alternative energy push, coal will remain as an important part of the global energy mix, especially in Asia where coal continues to dominate the energy mix of most countries in years to come due to its availability and affordability.
- Advanced technologies used in new coal fired power plants enable the use of coal with lower heat value and prefer the use of coal with low pollutant content, which will benefit Indonesian coal producers.
- Long term fundamentals for coal remains promising.
 - ✓ Indonesia, Southeast Asia and South Asia will be the main demand drivers.
- Adaro's integrated business model has been proven to be resilient during difficult market condition as it enables us to better control our costs and risks.
- Adaro offers a complete portfolio of coal products from low CV thermal coal to premium hard coking coal, providing us with flexibility in the coal market.
- Adaro pays regular dividend with average payout ratio of ~46% since IPO in 2008. In total
 we have paid more than US\$1.7 billion in dividend.



Thank You



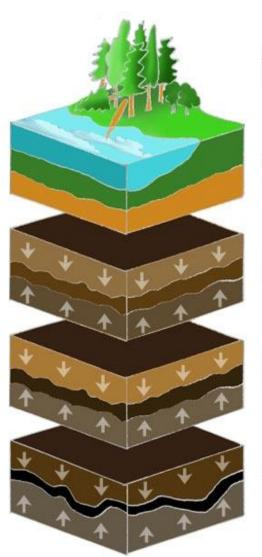


Appendix: Coal 101

What is Coal?



- Coal is a sedimentary rock composed predominately of organic material, with a greater or lesser amount of mineral matter
- Coal is derived from plant remains in a sedimentary basin and is altered to solid rock by heat and pressure applied during the basin's formation
- Different types of coals are produced depending on formation and tectonic histories.
- Two main coal types used in the market:
 - Thermal coal: electricity generation
 - Metallurgical coal: steel making



HUGE FORESTS GREW AROUND 300 MILLION YEARS AGO COVERING MOST OF THE EARTH

THE VEGETATION DIES AND FORMS PEAT

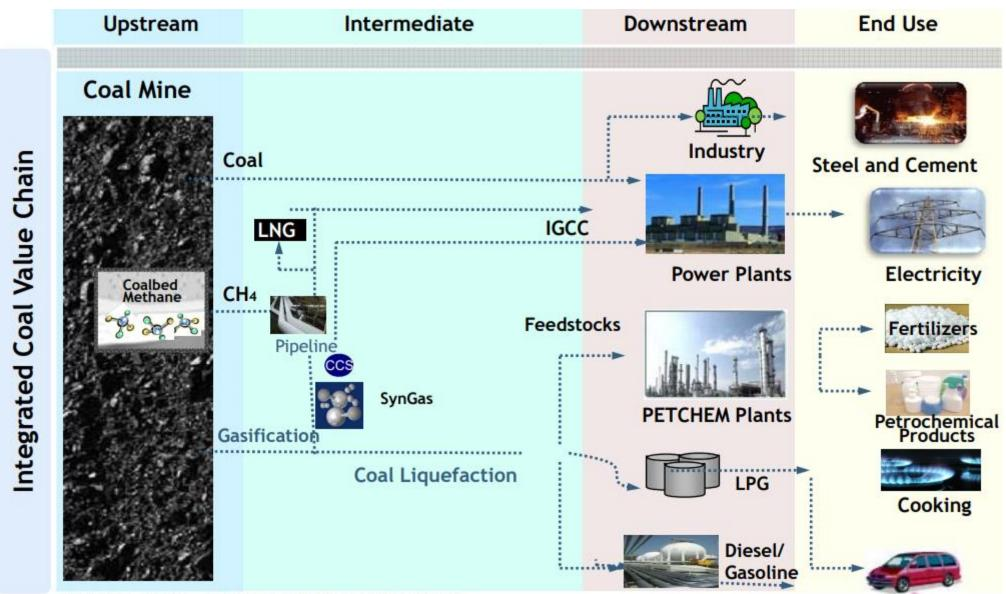
THE PEAT IS COMPRESED BETWEEN SEDIMENT LAYERS TO FORM LIGNITE

FURTHER COMPRESSION FORMS BITUMINOUS AND SUBITTUMINOUS COAL

EVENTUALLY ANTHRACITE FORMS

Use of Coal

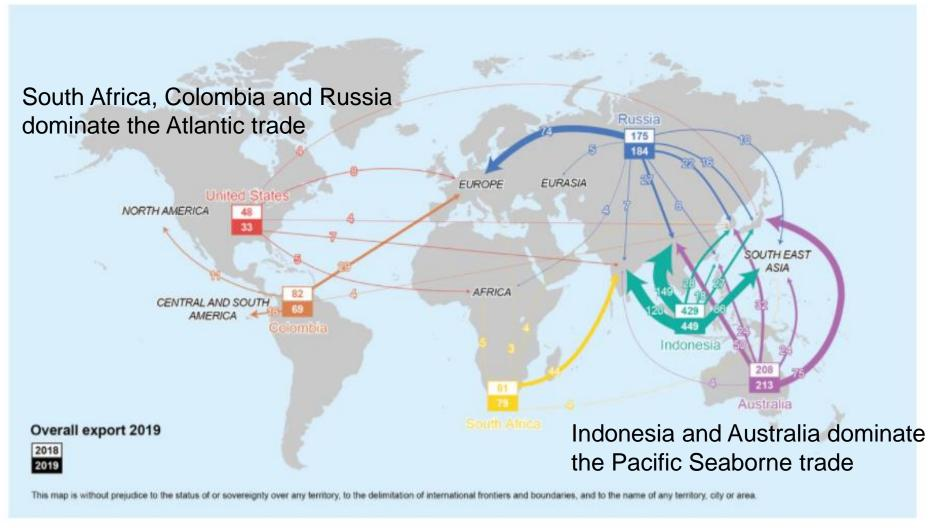




Remark: IGCC = Integrated Gas Combined Cycle

Seaborne Thermal Coal Trade





Source: IEA, 2020

How are coal priced?



- Different coal types from different regions have distinct quality.
- Indices are used to price different coal quality:
 - globalCOAL NEWC Index, the benchmark price for seaborne thermal coal in the Asia-Pacific region.
 - Indonesia's Harga Batubara Acuan (HBA) comprising of: Indonesian Coal Index (ICI), gCN, and Platts 5900.
 - QHD FOB (6,000 kc NAR) marker assess the price of Chinese coal that is being shipped into the domestic Chinese markets at the port of Qinhuangdao.
 - RB Index: a coal price benchmark high CV thermal coal delivered FOB Richards Bay Coal Terminal in South Africa.
 - DES ARA: coal price benchmark for high CV thermal coal delivered at the ports of Amsterdam / Rotterdam / Antwerp